The HS/HSN Series offers greater power capacity (100 and 250 watts) in the same design format as Ohmite's 89 Series.

HS/HSN Series maintains the same construction, materials, and manufacturing techniques as the 89 Series. As a made-to-order product, it is recommended for higher volume applications.

FEATURES

- Standard winding (Model HS)
- Non-inductive winding (Model HSN)
- Molded construction for total environmental protection
- Complete welded construction
- Mounts on chassis to utilize heat-sink effect
- High stability at conventional power ratings

 That resulting pourfers for account.
- Flat marking surface for easy identification
- RoHS compliant; add "E" suffix to part number to specify.

SPECIFICATIONS

Material

Housing: Aluminum with hard

anodic coating.

Internal Coating: Silicone.

Core: Ceramic.

Terminals: Solder-coated axial

Derating: Linearly from 100% @ +25°C to 0% @

+275°C.

Electrical

Tolerance: ±1% and ±5% (other tolerances available).

Power rating: Rating is based on chassis mounting area and temperature stability. Proper heat sink: 12" x 12" x 0.125 Aluminum panel.

Maximum ohmic values:

See chart.

Overload: 5 times rated wattage for 5 seconds.

Temperature coefficient:

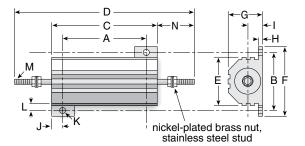
Under 1Ω : ± 90 ppm/°C 1 to 9.99Ω : ± 50 ppm/°C 10Ω and over: ± 30 ppm/°C.

Dielectric withstanding voltage: 4500VAC.

DIMENSIONS				
	HS100 / HSN100	HS250 / HSN250		
in. <i>(mm)</i>	100 watt	250 watt		
Dim. A	2.75 ± .010 (69.85 ± .254)	3.875 ± .010 (98.425 ± .254)		
Dim. B	2.25 ± .010 (57.15 ± .254)	2.5 ± .010 (63.50 ± .254)		
Dim. C	3.50 ± .031 (88.90 ± .787)	4.5 ± .031 (114.30 ± .787)		
Dim. D	5.478 ± .093 (139.14 ± 2.36)	6.73 ± .093 (170.94 ± 2.36)		
Dim. E	1.812 ± .031 <i>(46.02 ± .787)</i>	2.125 ± .031 <i>(53.98 ± .787)</i>		
Dim. F	2.812 ± .031 (71.42 ± .787)	3.0 ± .031 (76.20 ± .787)		
Dim. G	1.75 ± .031 <i>(44.45 ± .787)</i>	2.188 ± .031 <i>(55.58 ± .787)</i>		
Dim. H	1.88 ± .031 <i>(4.78 ± .787)</i>	0.250 ± .031 <i>(6.35 ± .787)</i>		
Dim. I	0.770 ± .015 (19.56 ± .381)	0.955 ± .015 (24.26 ± .381)		
Dim. J	0.375 ± .031 (9.52 ± .787)	0.312 ± .031 (7.92 ± .787)		
Dim. K	0.188 ± .010 (4.78 ± .254)	0.188 ± .010 (4.78 ± .254)		
Dim. L	0.219 ± .031 (5.56 ± .787)	0.25 ± .031 (6.35 ± .787)		
Dim. M	12 - 24 UNC - 2A THD	1/4 - 20 UNC - 2A THD		
Dim. N	0.989 ± .031 <i>(25.12 ± .787)</i>	1.25 ± .031 <i>(31.75 ± .787)</i>		

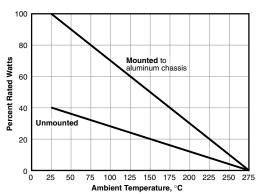


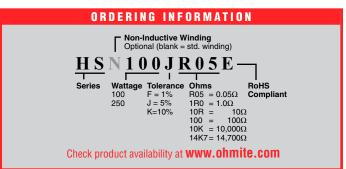
Aluminum Housed Axial Terminal Wirewound, Industrial/Commercial Grade



Series	Power Rating (Watts)	Resistance Range (Ohms)	Max. Working Voltage
HS100	100	.05 - 29.4K	1900
HSN100	100	1.0 - 14.7K	1350
HS250	250	.10 - 35.7K	2300
HSN250	250	1.0 - 17.4K	1625

DERATING CURVE





To see the latest in resistor technology click on the "What's New" tab at ohmite.com